



#### **Early Childhood Program Manager: Natalie Wood**

Triphahn Center:	Willow Rec Center:
Room 102: Mrs. Stoll & Mrs. Wendland M-Th a.m. 4's, M-F a.m. 4's & M, T, Th p.m. 3's	Room 3: Ms. Asiya & Ms. Dilnaaz M-Th a.m. 4's and M-F a.m. 4's Ms. Karen & Ms. Rachel M, W, Th p.m. 4's
Room 103: Ms. Carrie MWF a.m. 3's & T,Th a.m. 3's	Room 4: Ms. Rachel & Ms. Karen M, W, Th a.m. 3's and T, Th a.m. 3's
Room 104: Ms. Colleen & Ms. Joyce MWF a.m. 4's & T,Th a.m. 4's & M, T, Th p.m.4's	





## Preschool PREP Day!

## Wednesday, Aug 14 15 minute timeslot

- Meet the teachers
- Turn in paperwork
- School supply drop-off

### 1st Day of School

#### 3 year olds:

Last Name A-L: attend 1<sup>st</sup> hour Last Name M-Z: attend 2<sup>nd</sup> hour Parent stays with child for the hour.

#### 4 year olds:

- Parent stays with the child for the first 20 minutes.
- Child attends rest of class without parent.



#### DCFS state-licensed

IL Dept. of Children & Family Services

- Not required for park districts
- Random, unannounced visits
- · Review children's files
- Review staff files
- Review staff qualifications
- Observe classroom
- Document any safety hazards







S

Our qualified teachers combine this diverse curriculum through a healthy balance of child-initiated and teacher-directed learning which develops a child's physical, social, language, cognitive and creative skills. And through encouragement, understanding and respect, we provide a positive, safe and nurturing atmosphere for learning.

Our program supports our community. Children learn about our community through field trips and community events. We believe that children learn best when parents and teachers work together and support each other, therefore, we encourage the active involvement of parents.





#### 4 Major Developmental Areas:

#### Social-Emotional Development

- regulating emotions/behaviors
- sustain positive relationships
- participate cooperatively in group situations

#### Language Development

- listening and understanding language
- using language to express needs
- using conversational and communication skills

#### Cognitive Development

- Demonstrate a positive approach to learning
- Remember and connect experiences
- Use classification skills
- Use symbols and images

#### Physical Development

- Demonstrate traveling skills
- Demonstrate balancing skills
- Demonstrate gross motor manipulative skills
- Demonstrate fine motor strength and coordination



















# Curriculum

#### Creative Curriculum GOLD

9 areas of developmental learning:

4 areas of development:

- Social-Emotional Development
- Physical Development
- Language Development
- Cognitive Development

5 areas of learning:

- -/ Literacy
- Math
- Science
- Social Studies
- Arts
- \* English Language Acquisition





State standards on what should be taught in early childhood.



# Literacy & Language Curriculum

Two predictors of early reading success =

- 1. Alphabet recognition
- 2. Phonemic awareness

Being able to say the names of the letters is not the same as "knowing" the letters. In order to read, children must know the letters out of sequence and learn the most frequent sound that is attached to the letter.

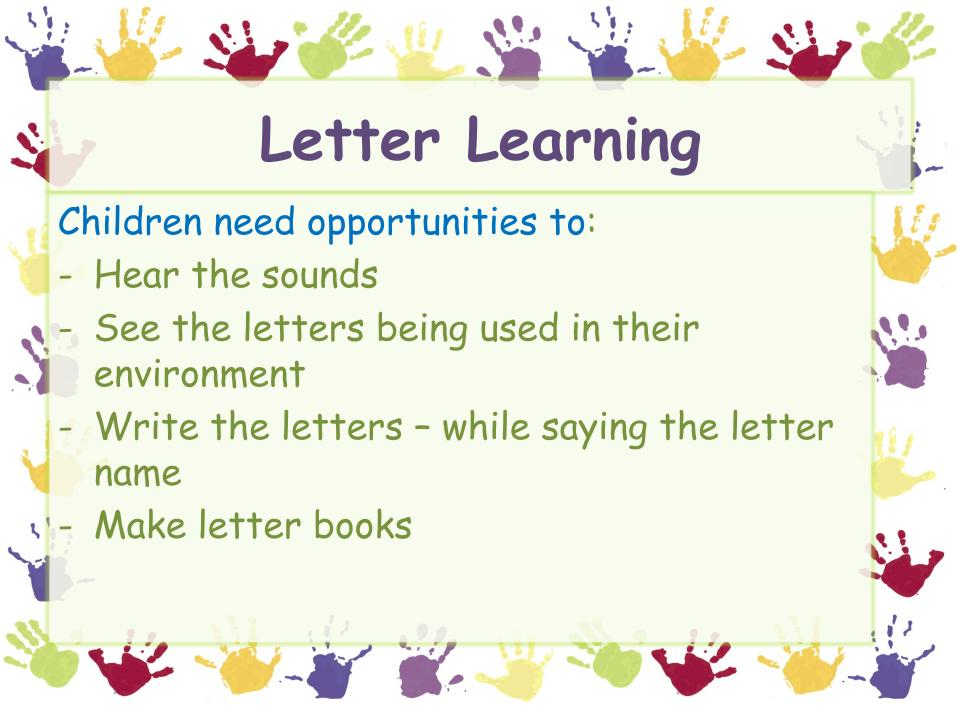






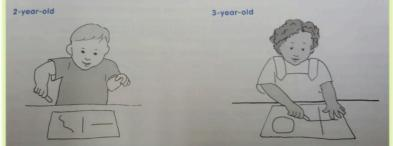





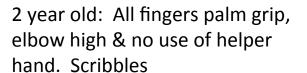














3 year old: All fingers palm grip, elbow lower, starting to use helper hand. Draws lines.



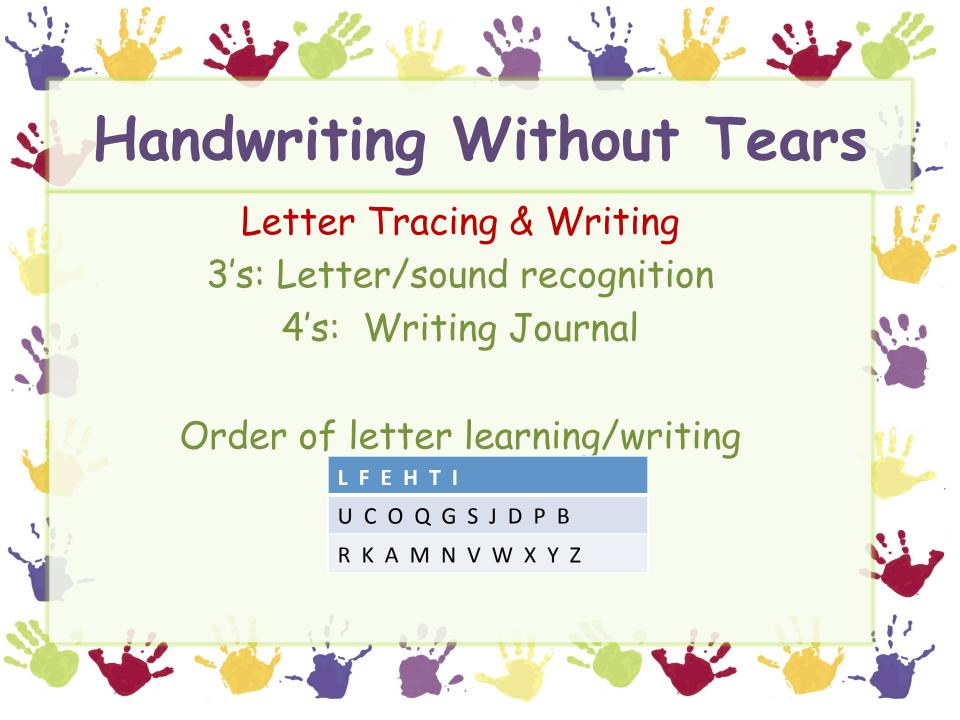
4 year old: Thumb and 1-2 fingers grip, helper hand holds paper.
Draws lines and circles.



5 year old: Mature grip, helper hand, writes & draws.









# Our Art is PROCESS Art!



It's about the "process" of the art experience, not about the end product











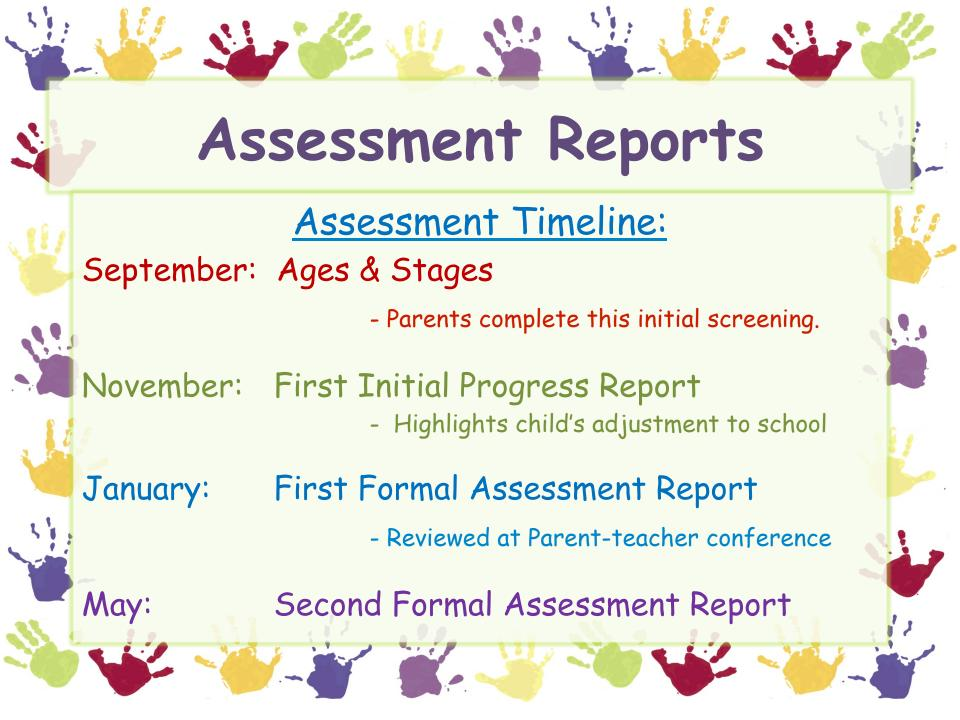


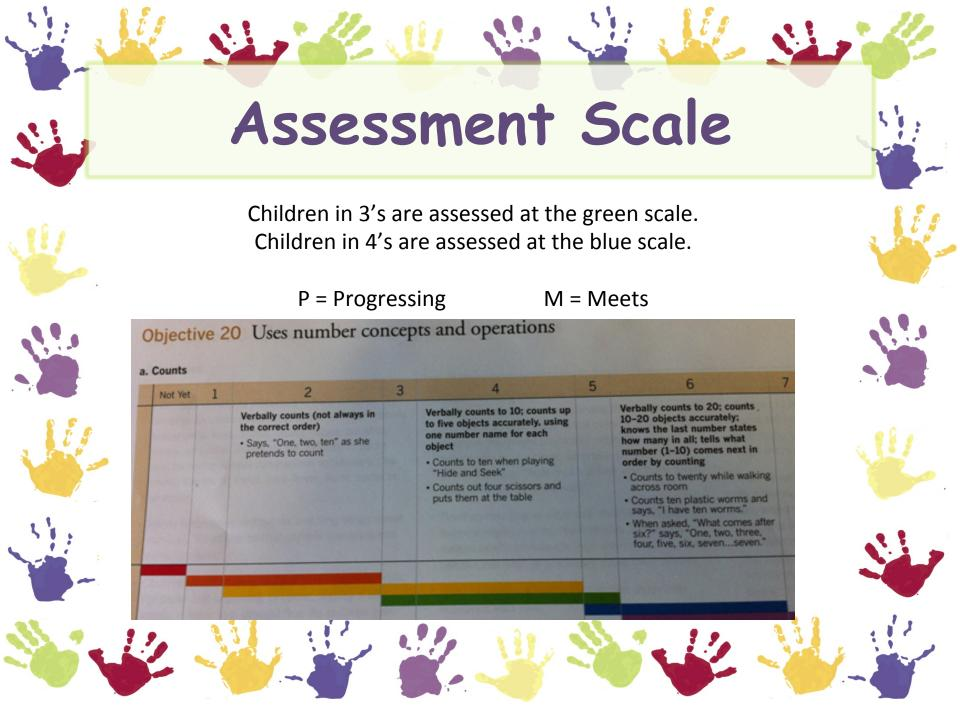














- 1. Doors open, children hang belongings in cubby & wash hands \*\*
- 2. Brief Learning Center Exploration
- 3. Circle Time
- 4. Learning Centers Exploration (Theme Based Curriculum / Topic)
- 5. Clean Up
- 6. Music & Story Time
- 7. Large motor play outside or in gym
- 8. Dismissal

\*\* We strongly encourage our children to develop their self-help skills during this part of the day. Children will be encouraged to hang up their coat and bag and wash their hands without parent assistance.







# POLICIES

## 2) Drop Off & Pick Up

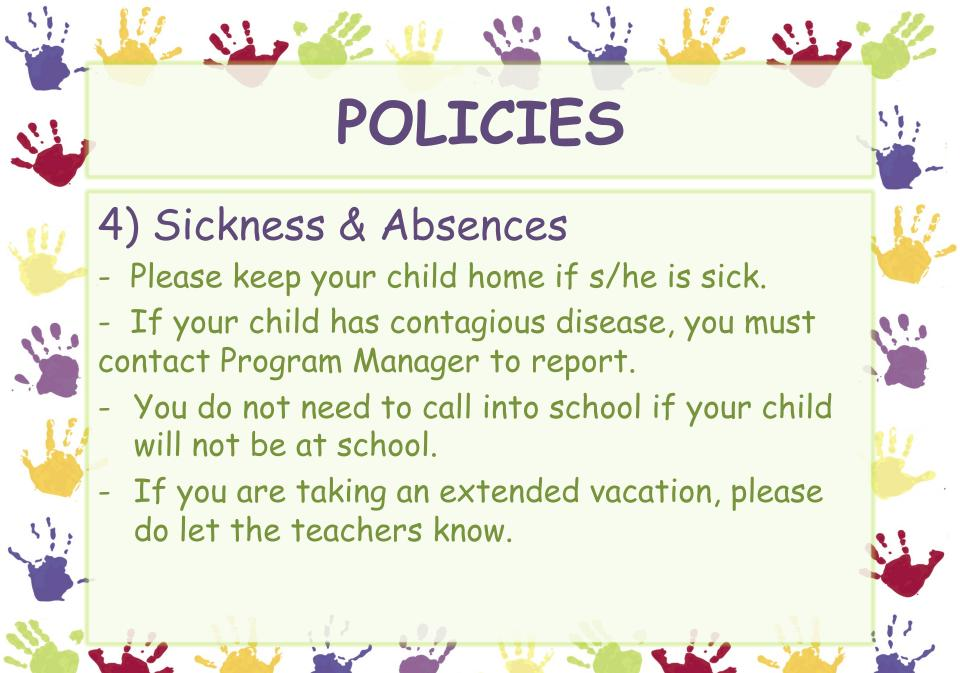
- A parent/caregiver must sign-in their child at drop-off.
- Anyone is able to drop-off the child.
- At pick-up, only those with a <u>Pick-Up</u>
   <u>Card</u> may pick-up the child.
  - Must show pick-up card & ID.
  - Without a card, the teacher will call the parent for approval.





A DCFS file <u>must</u> be complete for each child <u>prior</u> to beginning school.

- Emergency Forms
- 🚺 Physical / Health Exam Form
  - Copy of Birth Certificate
  - Discipline form
  - Authorization sheet



# **POLICIES**

## 5) Snacks

- All snacks served must be nut free.
- Snacks also must be store-bought, pre-packaged and whole.
- Milk is now required to be offered when there is not a dairy option.
- Snacks must contain 2 out of the 4 meal components: fruit, veggie, grain, dairy.
- Please see your child's teachers for their snack menu policy.

\*\* Birthdays: Non-edible treat is preferred.







